





Virtual Think Tank

How to Look at CalTPA Score Data

February 22, 2019

Copyright © 2018 by the California Commission on Teacher Credentialing. All rights reserved. 1900 Capital Avenue, Sacramento, CA 95811

WebEx Features

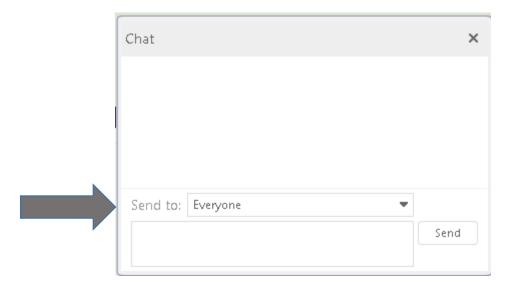
- Mute and Unmute (*6 to mute, #6 to unmute)
- Participant panel



Chat



• Send questions to "Everyone".





Introductions

CTC

Wayne Bacer, Consultant

Evaluation Systems

Matthew Hanson, Educational Program Manager

Laurie Thornley, Program Manager



Agenda

- Upcoming Events
- Candidate Remediation
- edReports
 - Candidate Status Report
 - Institution Data Reports
- Results Analyzer
 - Examinee Data
 - Test Data
- Q & A



Upcoming Events

- Assessor Training
 - March 9-10 Sacramento, CA
 - March 23-24 Rancho Cucamonga, CA
- CUE Spring Conference
 - March 14-16 Palm Springs, CA
- Coordinator Workshops
 - April 17 San Diego County Office of Education
 - May 13 William Jessup University (Rocklin, CA)
- Implementation Conferences
 - April 18 University of San Diego
 - May 14 William Jessup University (Rocklin, CA)
- Standard Setting Study
 - May 8-9, 2019





Remediation Support



2018-19 Passing Threshold

- Candidates will need to complete each cycle with an expected performance level of at least "2" across all rubrics and no more than one rubric with a score of "1" on each cycle.
- A Standard Setting Study will be conducted in spring 2019 to establish Cycle-specific passing standards for Commission approval in Summer 2019.



Remediation Requirements

- Candidates who do not meet the expected performance level on both of the CalTPA Instructional Cycles in the 2018-19 operational administration may receive coaching and support and retake the appropriate Cycle.
- Candidates must be given at least one opportunity to resubmit.
- The maximum number of resubmissions needs to be determined by each teacher preparation program.



Supporting Candidates Who Do Not Meet the Passing Threshold

Step One

- Review your program report and invite each candidate who did not meet the passing threshold to a coaching session.
- Remind them to bring their Assessment Results Report and a copy of their Cycle submission for which they received a non-passing score.

Step Two

• Facilitate a conversation with the candidate through which the candidate walks through each step of the Cycle and maps their evidence to the rubrics.



Supporting Candidates Who Do Not Meet the Passing Threshold

Step Three

 Based on the evidence review and analysis, assist the candidate to determine if all or part of the Cycle evidence needs to be revised.

Step Four

• Offer resources, best practices, and coaching to support the candidate as they revise or re-do the Cycle.

Step Five

 Remind the candidate that they will need to resubmit and pay an additional \$150 to have their submission rescored by a different assessor.





Questions?



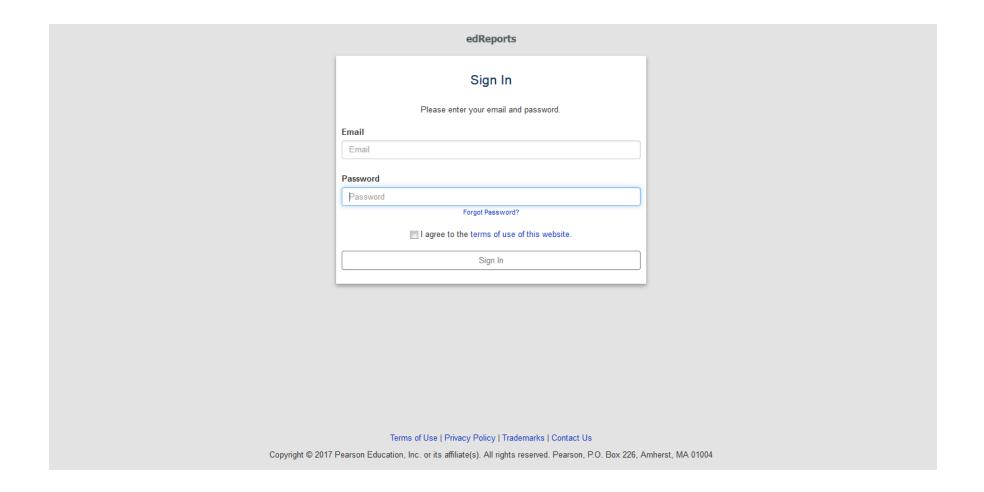


Accessing CalTPA Score
Data via edReports &
ResultsAnalyzer





2. Login Screen





3. Main Menu

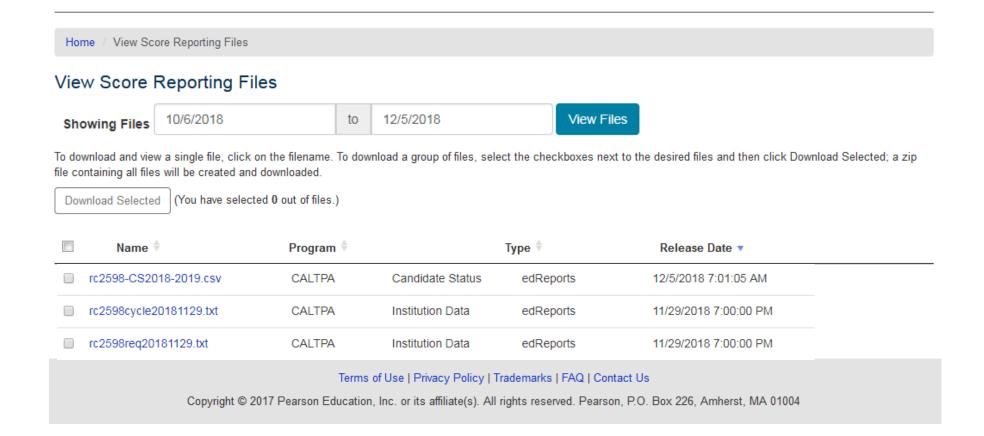


Terms of Use | Privacy Policy | Trademarks | FAQ | Contact Us

Copyright © 2017 Pearson Education, Inc. or its affiliate(s). All rights reserved. Pearson, P.O. Box 226, Amherst, MA 01004

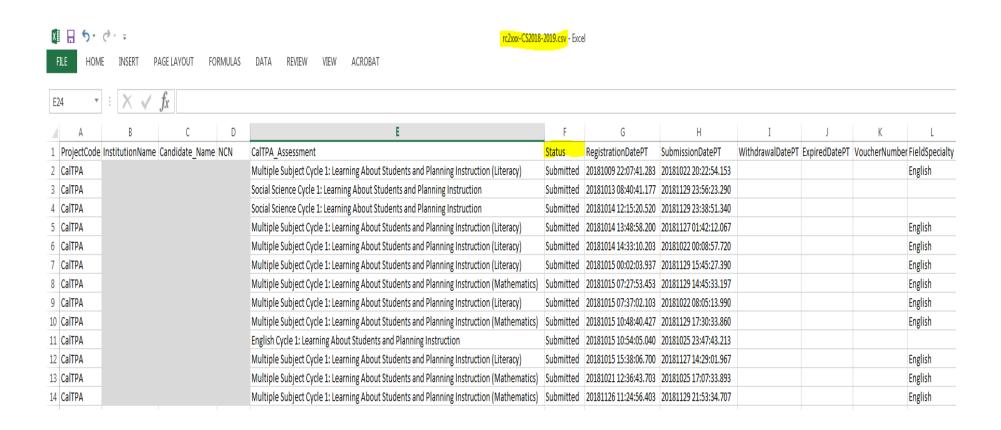


4. View Score Reporting Files





4.1 Candidate Status File





4.2 Layout File: CalTPA Requirements

```
rc2req_readme.txt - Notepad
File Edit Format View Help
        Evaluation Systems
        Pearson
        California CalTPA
       Candidate Data File - Requirements Record Layout and Specifications
                                         'Revision Date: October 26, 2018"
Each data file name will be in the form: rc2xxxreqYYYYMMDD.txt where:
      "r"" indicates a file in the score reporting system
     ""c2"" indicates the California Teaching Performance Assessment (CalTPA)"
    xxx is the Institution code
   YYYYMMDD is the score report release date
This document describes the results file prepared for California colleges
and universities. The data file for each administration date or submission
"deadline contains test results for those candidates who indicated. during"
"registration, that their results should be forwarded to your institution.
The information contained herein is confidential and must not be disclosed
to unauthorized persons. Appropriate safeguards must be implemented by all
personnel to protect against the improper disclosure of information.
Individual candidate results are confidential and are for the purpose of California
teacher certification only. They are NOT intended to be used for employment
"decisions, college admission screening, or any other purpose."
The record layout for the .txt file(s) is shown below.
                        Width Format
                                          Description
        Start End
                                        Social Security Number
        10
                17
                                        Reporting Date (CCYYMMDD)
        18
                20
                                        Assessment Code (see table below)
                                        Blank
        22
                38
                       17
                                        Last Name
        39
                48
                       10
                                        First Name
        49
                49
                                        Middle Initial
        50
                50
                                        Blank
        51
                58
                                        Birthdate (CCYYMMDD)
        59
                59
                                Х
        60
                                         "Preparation Program (SS=Single Subject, MS=Multiple Subject)"
```



"Requirement Met Status (1=Requirement Met, 2=Requirement Not Yet Met)"

4.3. Layout File: CalTPA Cycle Record

```
rc2cycle readme.txt - Notepad
File Edit Format View Help
          Evaluation Systems
          Pearson
          California CalTPA
          Candidate Data File - Cycle Record Layout and Specifications
                                                  "Revision Date: October 26, 2018"
Each data file name will be in the form: rc2xxxcycleYYYYMMDD.txt where:
" ""r" indicates a file in the score reporting system"
" ""c2" indicates the California Teaching Performance Assessment (CalTPA)"
     xxx is the Institution code
    YYYYMMDD is the score report release date
This document describes the results file prepared for California colleges
and universities. The data file for each administration date or submission
"deadline contains test results for those candidates who indicated, during"
"registration, that their results should be forwarded to your institution.
The information contained herein is confidential and must not be disclosed
to unauthorized persons. Appropriate safeguards must be implemented by all
personnel to protect against the improper disclosure of information.
Individual candidate results are confidential and are for the purpose of California
teacher certification only. They are NOT intended to be used for employment
"decisions, college admission screening, or any other purpose.
The record layout for the .txt file(s) is shown below.
                                                    Description
                                                  Social Security Number
                                                  Reporting Date (CCYYMMDD)
          10
                    20
                                                  Field Code (see table)
          21
                    21
                                                  Blank 
          22
39
                    38
                                                  Last Name
                              17
                    48
                              10
                                                  First Name
          49
                    49
                                                  Middle Initial
          50
                    50
                                                  Blank 
          51
59
                    58
                                                  Birthdate (CCYYMMDD)
                    59
                                                  "Number of Attempts (Count of the number of times candidate has attempted this field, excluding attempts that resulted in a score void)"
                    61
          62
                                                  "Cycle Passing Status (P=Pass, F=Not Pass, NS=Not scoreable) Note: Field is right justified"
                    63
                                                  Cycle Total Score
                    65
          66
67
                    66
                                                   "Gender (O=n/a, 1=Male, 2=Female)
                                                  "Ethnicity (00-19, see tables below)"
                    68
                    71
                                                 Rubric 1 Score or Condition Code and Detail
                                                  Rubric 2 Score or Condition Code and Detail
          72
75
                                                  Rubric 3 Score or Condition Code and Detail
          78
                    80
                                                  Rubric 4 Score or Condition Code and Detail
          81
                    83
                                                 Rubric 5 Score or Condition Code and Detail
                    86
                                                 Rubric 6 Score or Condition Code and Detail
          87
                    89
                                                  Rubric 7 Score or Condition Code and Detail
          90
                    92
                                                  Rubric 8 Score or Condition Code and Detail
                                                  Rubric 9 Score or Condition Code and Detail (blank if reporting on cycle 1)
          93
                    95
          96
97
                    96
                                                  Blank
                    99
                                                  Institution (100-999)
                    101
                                                  "Preparation Program (SS=Single Subject, MS=Multiple Subject)"
                                                  "Program length (1—Less than 12 month program, 2=12 month program, 3=18 month program, 4=24 month program)"
"Program type (1=District Intern, 2=University Intern, 3=University Student Teaching Program, 4=Residency Program)"
          102
103
                    102
                    103
                                                  "Placement setting (1=city, 2=Suburban, 3=Town, 4=Rural)"

"Placement setting (1=city, 2=Suburban, 3=Town, 4=Rural)"

"Placement school (1=Public, 2=Public Charter, 3= Private)"

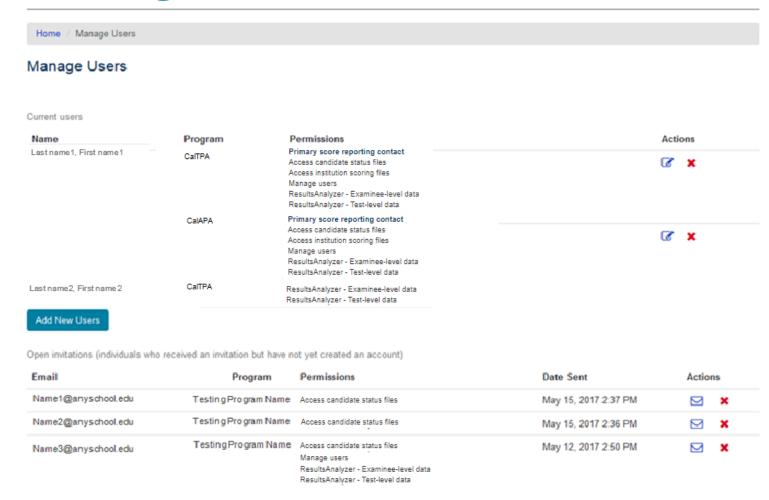
"Placement length (1=Less than 6 months, 2= 6-12 weeks, 3= 13 weeks to 6 months, 4=Longer than 6 months)"

"Placement grade level (1=TK,2=K, 3=1, 4=2, 5=3, 6=4, 7=5, 8=6, 9=7, 10=8, 11=9, 12=10, 13=11, 14=12)"

"Credit Hours (0= None, 1= 1-6 credit hours, 2= 7-15 credit hours, 3= 16-24 credit hours, 4=25 or more credit hours)"
          104
105
                    104
                    105
          106
                    106
          107
                    108
          109
                    109
                                                  "Language (1= English only, 2= English and one or more other languages, 3= One or more lagnuages other than English)"
          110
                    110
                                                  Field Specialty (see table below)
```



5. Manage Users





Copyright © 2017 Pearson Education, Inc. or its affiliate(s). All rights reserved. Pearson, P.O. Box 226, Amherst, MA 01004



Q & A



ResultsAnalyzer



Q & A





Thank you for attending.

Technical questions: es-caltpa@pearson.com

Policy questions: areising@ctc.ca.gov wbacer@ctc.ca.gov

Website: http://www.ctcexams.nesinc.com

